

Airius PureAir PHI Model 15 Product Information Sheet

15-PA-230V

Page 1 of 3



DIMENSIONS



PUREAIR PHI STANDARD SERIES RANGE - MODEL 15

DESCRIPTION

- Air purification and odour control destratification and airflow circulation fan.
- Features integrated Photohydroionization (PHI) Cell.
- Creates aggressive advanced oxidation atmosphere.
- Floods spaces with airborne hydroperoxides, superoxide and hydroxide ions.
- Broad spectrum HE/UV light targeted on a quad metallic target producing hydroperoxides.

FEATURES

- Kills surface Germs, Bacteria & Viruses by 99%+.
- Kills airborne Germs, Bacteria & Viruses by 97%+.
- Reduces Odours by 99%+.
- Reduces VOCs, gases & Vapours by 80%+.
- Balances internal building temperatures.
- Saves 20% 50% on heating & cooling costs.

CELL PERFORMANCE

• 25,000 hours (3 yrs) estimated life of continuous runtime.

PROPERTIES

E		Standard	
UNIT SIZE	Weight:	4.1 kgs (9 lbs)	
17	Height to Rim:	413 mm (16 in)	
5	Total Height:	546 mm (22 in)	
	Diameter:	325 mm (13 in)	

Z.		230V	
MOTOR	Watts* @ 50 htz:	15	
×	RPM* @ 50 htz:	1,230	
	CFM* @ 50 htz (m3/hr):	406 (690)	
	AMPS* @ 50 htz:	0.06	
	*Motor data provided by motor manufacturer and is subject to change at anytime		ie

1LB	Length:	5" or 9" Cell	
BL	Wattage:	+9W or +10W	

SES		AIRFLOW
COVERAGES	Ceiling Height:	4m - 6m (13 - 20 ft)
	Nozzle Height:	3.5m - 5.5m (11 - 18 ft)
	Diameter:	9m - 11m (30 - 36 ft)
V	Floor area:	60m² - 90m² (645 - 969 ft²)
		PURIFICATION
	5" PHI Cell:	271m³ (9570 ft³)
	9" PHI Cell:	1472m³ (51983 ft³)
		*Coverages can vary dependent upon environment and load.

MOTOR

- Single phase, shaded pole, single speed (variable with optional speed control), axial motor.
- Sealed bearings, no lubrication required.

INGRESS PROTECTION

• IP55 Rated.





Airius PureAir PHI Model 15 Product Information Sheet

15-PA-230V

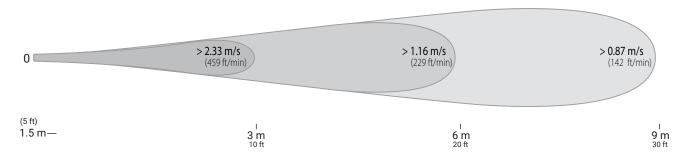
Page 2 of 3



PROPERTIES

VELOCITY PROFILE

1.5 m—



HOUSING & COMPONENTS

- ABS Resin Inc. internal fixed blade stator.
- 5VA flame resistance rating.
- 1.8m (6') steel safety leash cable (fastened to housing).
- Hydrated catalytic matrix cell (Quad-Metallic).
- UV bulb encased in a protective poly tube & entire assembly is encased in a protective metal cell.

OPERATING TEMPERATURES

• Operating Temp = -20° C (-4° F) to 70° C (158° F)

• Thermal shut off = 110° C (230°F)

• Reset = 90° C (195°F)

NOISE LEVEL

• 3 Metres $= 0 - 21 \, dB(A)$

COLOUR

- White as standard.
- Can be tailor painted to your colour specifications.

ACCESSORIES & OPTIONS

- Suspended Series kit Allows model 15 Airius unit to be mounted in a suspended ceiling grid.
- Speed Controls On/off speed controls allow for variable output from Airius unit. 1 AMP and 5 AMP controls available.

OPERATION

 Designed to operate 24 hours-a-day, 7 days-a-week to protect against airborne mould, bacteria, viruses, odours and VOCs and save heating & cooling costs.

MAINTENANCE

- No maintenance required.
- If the Photohydroionization Cell fails, contact manufacturer.

WARRANTY

- 5 years parts and workmanship from shipping date on fan unit.
- 1 years parts and workmanship from shipping date on Photohydroionization Cell.
- 120 day money back guarantee UK only (T's & C's apply).

SAFETY PRECAUTIONS

 UV bulb is encased in a protective poly tube to prevent any glass or mercury breakage/leakage.



Airius PureAir PHI Model 15 Product Information Sheet

15-PA-230V

Page 3 of 3



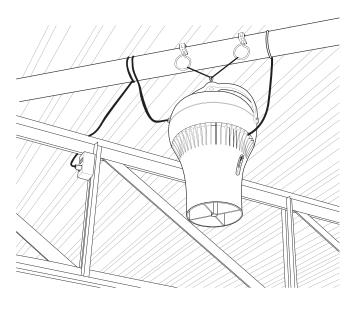
PLACEMENT

PREPARATION

- Install electrical circuit(s) and outlet(s) in accordance with national and local electric codes
- Outlets should generally be mounted vertically unless a "twist/locking" type is being used
- Wall switch may be installed in circuit to disable power and prevent electrical hazards when servicing
- Confirm electrical continuity of Airius unit on the ground before permanently mounting in the ceiling

INSTALLATION

- Hang vertically as high in the ceiling as possible Typically 300mm (12") - 450mm (18") from the roof deck to intake
- The Airius unit performs best when air column from the nozzle is unimpeded to the floor
- Use professionally installed hardware, capable of supporting a minimum of five times the weight
- Hardware to hang the unit includes but is not restricted to: Hooks, chains, cables, carabiners, bridle rings, beam clamps and bolts
- Density of the placement is directly related to the effectiveness, performance and savings
- Mount out of reach from people and animals
- Floor plans, mezzanines, office locations, machinery, people placement, plumbing, lighting, duct work, electrical systems, natural light/air systems, cranes, doors, windows, ventilation and fire suppression systems are all factors in properly locating the Airius system within the ceiling
- Units must have a clearance distance between PHI cell and occupants of 30cm for 5 inch cell and 60cm for 9 inch cell
- Ensure UV safety goggles are worn when handling unit

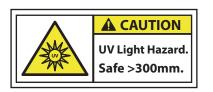


OPERATION

- Designed to operate 24 hours-a-day, 7 days-aweek to maintain thermal equalization/humidity equalization
- Use optional speed control to fine tune RPM if needed

MAINTENANCE

- Frequency of cleaning will vary by application and environment
- You may clean the plastic housing with a damp warm cloth, using mild household detergents
- Do not use petroleum products, thinners or solvents to clean any part of the Airius unit
- If the Airius unit fails, contact manufacturer













Airius LLC, © 2011. All Rights Reserved.