

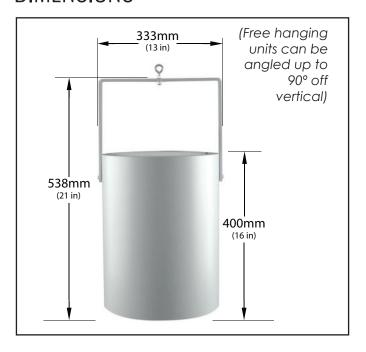
Airius Model 15 Product Information Sheet

15DS-230V

Page 1 of 2



DIMENSIONS



PROPERTIES

ZE		Standard	
UNIT SIZE	Weight:	6.8 kgs (15 lbs)	
S	Height to Rim:	400 mm (16 in)	
	Total Height:	538 mm (21 in)	
	Diameter:	333 mm (13 in)	

)R	230V		
MOTO	Watts* @ 50 htz:	15	
Σ	RPM* @ 50 htz:	1,230	
	CFM* @ 50 htz (m3/hr):	406 (690)	
	AMPS* @ 50 htz:	0.06	
	*Motor data provided by motor manufacturer and is subject to change at anytime		

DESIGNER SERIES RANGE

- MODEL 15

COVERAGE

• Ceiling Height = 4m - 6m (13 - 20 ft)• Nozzle Height = 3.5m - 5m (11 - 16 ft) Diameter = 9m - 11m (30 - 36 ft) $= 60m^2 - 90m^2 (645 - 969 ft^2)$ Floor area

MOTOR

- Single phase, shaded pole, single speed (variable with optional speed control), axial motor
- Sealed bearings, no lubrication required

OPERATING TEMPERATURES

• Operating Temp = -20°C (-4°F) to 70°C (158°F) • Thermal shut off = 110°C (230°F)

 Reset $= 90^{\circ}C (195^{\circ}F)$

HOUSING

- · Aluminium cylindrical housing
- Powder coated
- Internal PC/ABS resin fixed blade stator
- 5VA flame rating











NOISE LEVEL

 Floor Level $0 - 21 \, dB(A)$

INGRESS PROTECTION

IP55 Rated

COLOUR

- Cool gray 2C Off white as standard
- Can be tailor painted to your colour specifications

ACCESSORIES & OPTIONS

• Speed Controls - On/off speed controls allow for variable output from Airius unit. 1 AMP and 5 AMP controls available

WARRANTY

- 5 years parts and workmanship from shipping date
- 120 day money back guarantee (T's & C's apply)



Airius Model 15 Product Information Sheet

15DS-230V

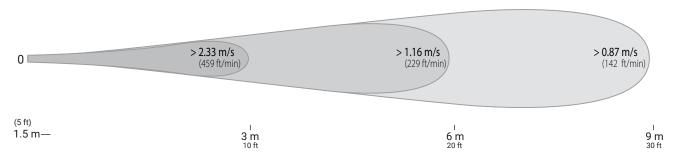
Page 2 of 2



PROPERTIES

VELOCITY PROFILE

1.5 m—



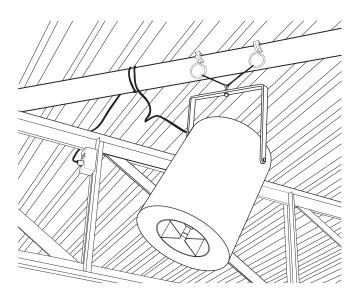
PLACEMENT

PREPARATION

- Install electrical circuit(s) and outlet(s) in accordance with national and local electric codes
- Outlets should generally be mounted vertically unless a "twist/locking" type is being used
- Wall switch may be installed in circuit to disable power and prevent electrical hazards when servicing
- Confirm electrical continuity of Airius unit on the ground before permanently mounting in the ceiling

INSTALLATION

- Hang vertically as high in the ceiling as possible Typically 300mm (12") - 450mm (18") from the roof deck to intake
- The Airius unit performs best when air column from the nozzle is unimpeded to the floor
- Use professionally installed hardware, capable of supporting a minimum of five times the weight
- Hardware to hang the unit includes but is not restricted to: Hooks, chains, cables, carabiners, bridle rings, beam clamps and bolts
- Density of the placement is directly related to the effectiveness, performance and savings
- Mount out of reach from people and animals
- Floor plans, mezzanines, office locations, machinery, people placement, plumbing, lighting, duct work, electrical systems, natural light/air systems, cranes, doors, windows, ventilation and fire suppression systems are all factors in properly locating the Airius system within the ceiling



OPERATION

- Designed to operate 24 hours-a-day, 7 days-aweek to maintain thermal equalization/humidity equalization
- Use optional speed control to fine tune RPM if needed

MAINTENANCE

- Frequency of cleaning will vary by application and environment
- You may clean the plastic housing with a damp warm cloth, using mild household detergents
- Do not use petroleum products, thinners or solvents to clean any part of the Airius unit
- If the Airius unit fails, contact manufacturer

Airius LLC, © 2011. All Rights Reserved.